

# SHOWER ORDER FORM

Free Fax 0800 88 00 11 / Email orders@clearlite.co.nz  
Please consult your brochure on options available for each product



Date: .....	Contact: .....
Merchant: .....	Branch: .....
Phone No: .....	Email: .....
Order No: .....	Quantity: .....
Contract No: .....	

<input type="checkbox"/> Complete Shower	<input type="checkbox"/> Tray	<input type="checkbox"/> Wall Liner	<input type="checkbox"/> Door	<input type="checkbox"/> Door & Return	<input type="checkbox"/> Easy Clean Waste
<b>WALL OPTION</b>	<input type="checkbox"/> Flat Wall	<input type="checkbox"/> Moulded Wall	<input type="checkbox"/> Tiled Wall (no wall liner supplied)	<input type="checkbox"/> Glass Shelves (QTY)	

### SIERRA SHOWER

JOINERY  White  Satin

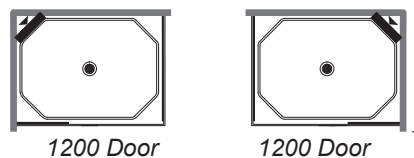
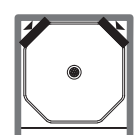
#### Configuration & Size

2 Sided Square  760  900  1000  
 3 Sided Square  760  900  1000  
 2 Sided Angle Cnr  900  1000  
 2 Sided Rectangular  
 900 x 760  760 x 900  Door 760  900   

 Soap Recess comes standard opposite door  
 1200 x 900 (1200 door / 900 return)  
 Soap Recess comes standard opposite door  
 3 Sided Rectangular  
 900x760x900  760x900x760  

 Soap Recess comes standard on centre wall  
 900x1200x900 (1200 door)  
 Soap Recess comes standard opposite door

### MILLENNIUM SHOWER

JOINERY  White  Satin


#### Configuration & Size

2 Sided Square  900  1000  
 2 Sided Angle Cnr  900  1000  
 2 Sided Rectangular  900 x 1200  1200 x 900  

 Soap Recess comes standard in corner  
 3 Sided  900  1000  1200 x 900  
 Soap Recess  
 Left hand    
 Right hand    


### CEZANNE SHOWER

JOINERY  White  Bright

#### Configuration & Size

2 Sided Round  900  1000  
 800 x 1200  1200 x 800  

 Soap Recess comes standard in corner



## CUSTOM WALL LINER QUOTE

Merchant:		Branch	
Contact Name:		Date:	
Ph:	Fax:	P/O Number:	

**HEIGHT - Please circle or specify (up to 1920)**

**1820                      1920                      1530                      Other \_\_\_\_\_**

**OPTIONS - Please circle (refer to brochure to view)**

**2 Sided    3 Sided**

**Flat                      Moulded Sierra                      Moulded Athena**

Note: Moulding positioned in the centre of the wall - please specify which side for 3 sided liners

Please provide drawing with measurements of the walls to which the lining will be applied

Please fax through to 0800 88 00 11 for pricing  
This form must be supplied when order is placed

### For Customer Service Use Only:

Price \$ \_\_\_\_\_ EX GST      Quoted By \_\_\_\_\_      Date \_\_\_\_\_

Once order has been processed, this item is non-returnable